

CHANGING LIVES IMPROVING LIFE

Mortality Rate and Survival of Pigs Classified by Immune Response Phenotype Using the High Immune Response Technology™

Presented by: Dr. Julie Schmied

Ontario Veterinary College University of Guelph, Ontario, Canada

J. D. Schmied¹, A.Putz², J. Dekkers², M. Dyck³, F. Fortin⁴, J. Harding⁵, G. Plastow³, PigGen Canada⁶, & B. A. Mallard^{1*}



 ¹ Ontario Veterinary College, University of Guelph, Guelph, Canada jschmied@uoguelph.ca (Corresponding Author)
² Iowa State University, Ames, USA
³ University of Alberta, Edmonton, Canada
⁴Centre de Développement du Porc du Québec, Québec City, Canada
⁵University of Saskatchewan, Saskatoon, Canada
⁶PigGen Canada, Guelph, Canada
*Centre for the Genetic Improvement of Livestock



Societal concern regarding food safety and animal health are increasing
The presence of antibiotic residues in meat, antimicrobial resistant organisms and the risk of zoonotic disease

Effective economic alternatives, with the potential to improve productivity, animal health and robustness are essential

Previous research has clearly demonstrated favorable outcomes by breeding pigs for immune response (IR)

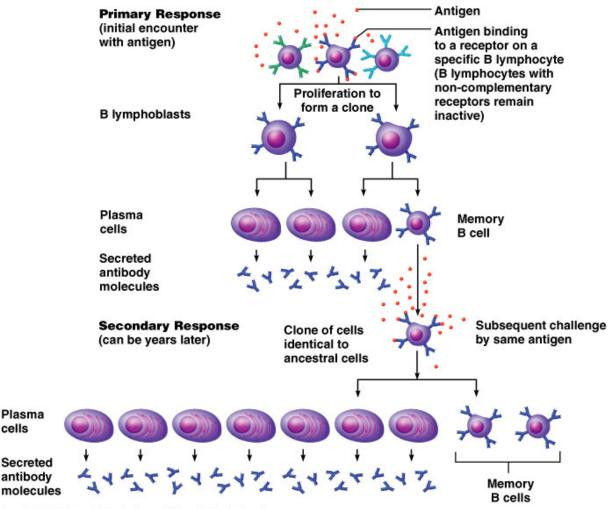
- Improved response to vaccination and disease challenge
- Increased rate of gain

Wilkie and Mallard. 1999. Adv. Vet. Med. 41:39 Reddy, J. et al. 2000. Infection and Immunity 68(3):1150 Wilkie and Mallard. 1999. Vet Immunol Immunopath 72(1-2):231 UNIVERSITY #GUELPH

IMPROVING LIFE

Antibody-mediated

- Extracellular pathogens (Bacteria, Fungi)
- Mediated by B-cells and CD4+ T-cells
 - T-helper 2 cells (IL4, IL5, IL13)
- Antigen-specific antibodies eliminate pathogens



Copyright @ 2004 Pearson Education, Inc., publishing as Benjamin Cummings.

Plasma cells

Secreted

antibody

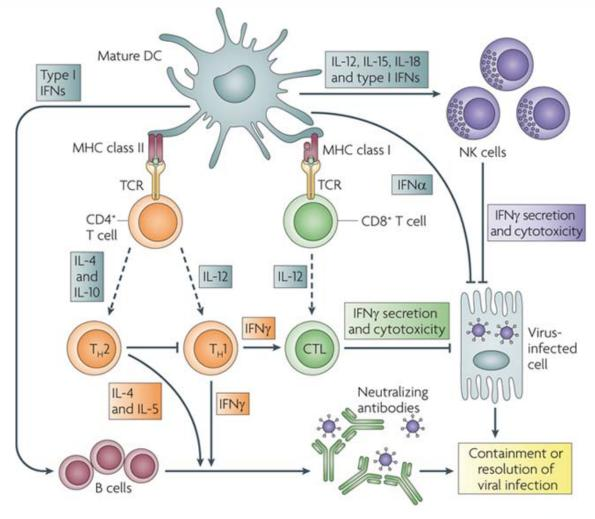
UNIVERSITY #GUELPH

The Adaptive Immune Response: Cell Mediated Immune Response

CHANGING LIVES IMPROVING LIFE

Cell-mediated

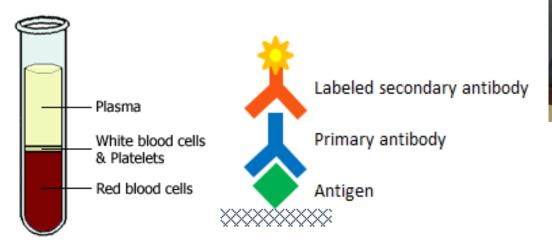
- Intracellular pathogens (Viruses)
- CD4+ and CD8+ T-cells
- Cells including Cytotoxic T-cells and Natural Killer cells destroy virus infected cells



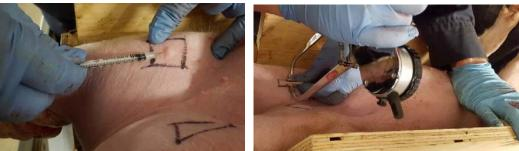
Nat. Rev. Microbiol. 2010. 8(5):350-60. Nature Reviews | Microbiology

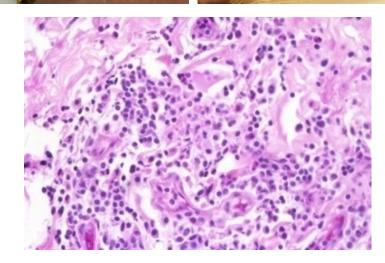


ANTIBODY- MEDIATED IMMUNE RESPONSE (AMIR) •Antigen-specific Antibody Activity



CELL-MEDIATED IMMUNE RESPONSE (CMIR)







Animals and Project Design

CHANGING LIVES IMPROVING LIFE

Research facilities located in Deschambault, Québec

"Clean" nursery facility (HIR testing)

Disease Challenge Barn: nursery – finisher



Continuous Flow of animals through each facility

New piglets (21 – 25 days old) enter every three weeks

Piglets sourced from 1 of 7 different breeding companies comprising PigGen Canada

Piglets are evaluated for numerous parameters from weaning until slaughter





Adapted from A. Putz, PhD candidate, Iowa State with Dr. Jack Dekkers



'Natural' Challenge Model

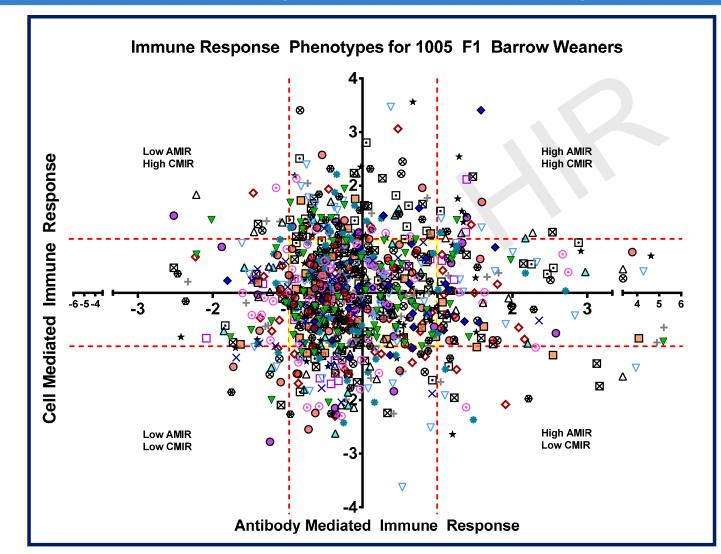
- Specific pathogens were introduced via 'seeder' pigs from disease positive commercial sources
- Major intended and confirmed targets:
 - Mycoplasma hyopneumoniae
 - Actinobacillus pleuropneumoniae
 - Influenza A virus
 - Porcine Circovirus
 - Porcine Reproductive and Respiratory Disease virus

Objective:

Find early immune predictors of resilience that can be used in nucleus herds to supply multipliers with healthier animals

UNIVERSITY Immune Response Phenotype Rankings for 1005 F1 Barrow Weaners (Standardized Residual)

CHANGING LIVES IMPROVING LIFE

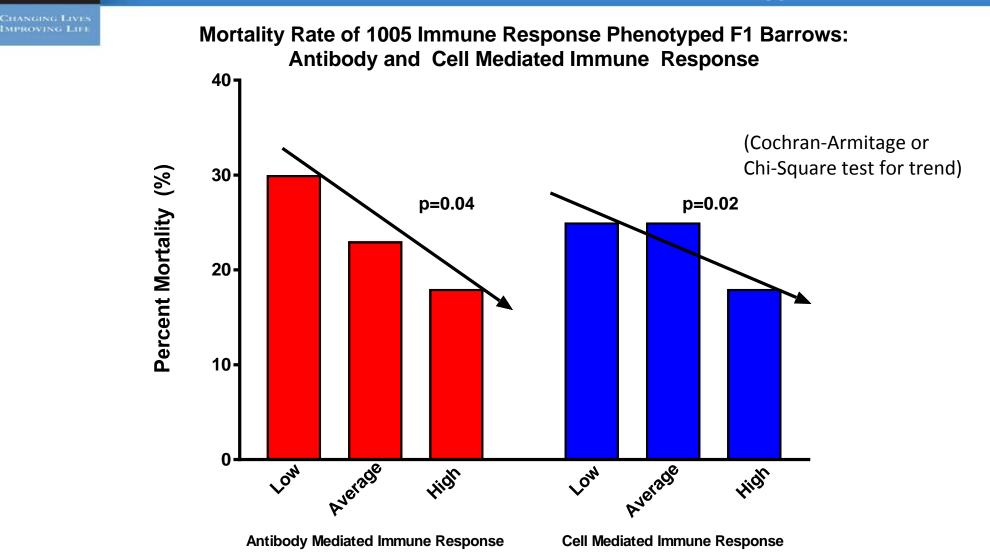


Y=Bi + Tj + eij. Where Y = Immune Response Phenotype, B = Batch (*i*) and T = Technician (*j*)



Disease Associated Mortality Rate:

AMIR and CMIR Individual Phenotypes

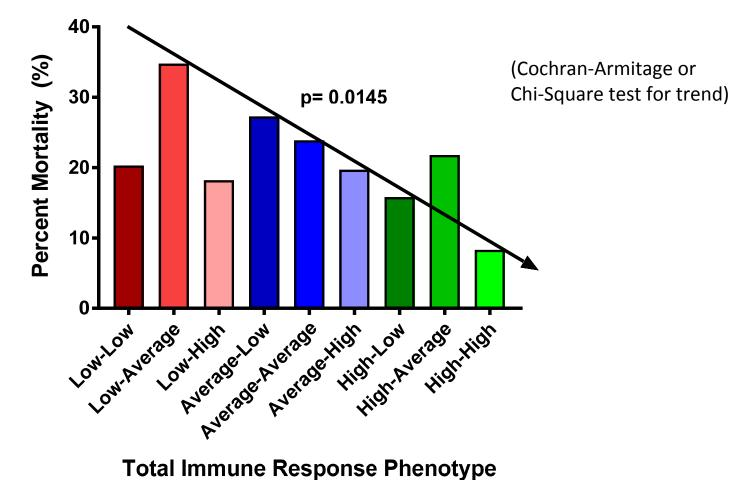




Disease Associated Mortality Rate:

Combined Immune Response Phenotype

Mortality Rate of 1005 Immune Response Phenotyped F1 Barrows:Total Immune Response

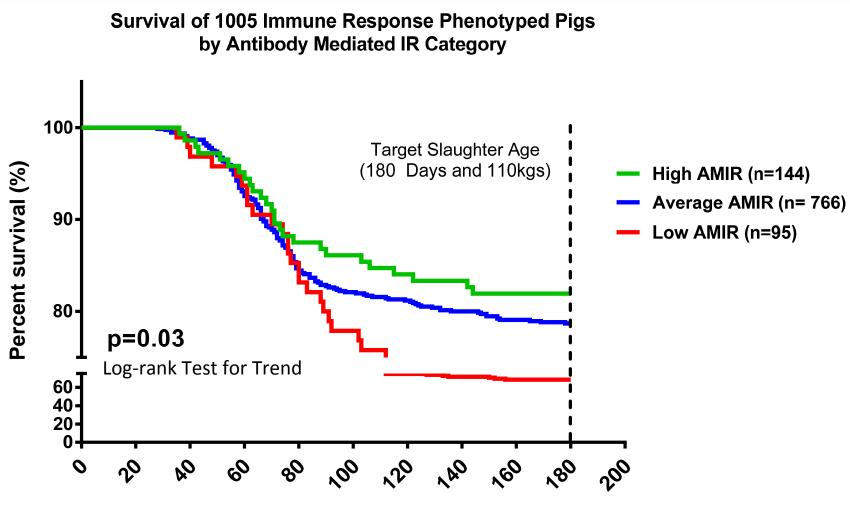


CHANGING LIVES IMPROVING LIFE

Survival: AMIR Phenotype



UNIVERSITY #GUELPH

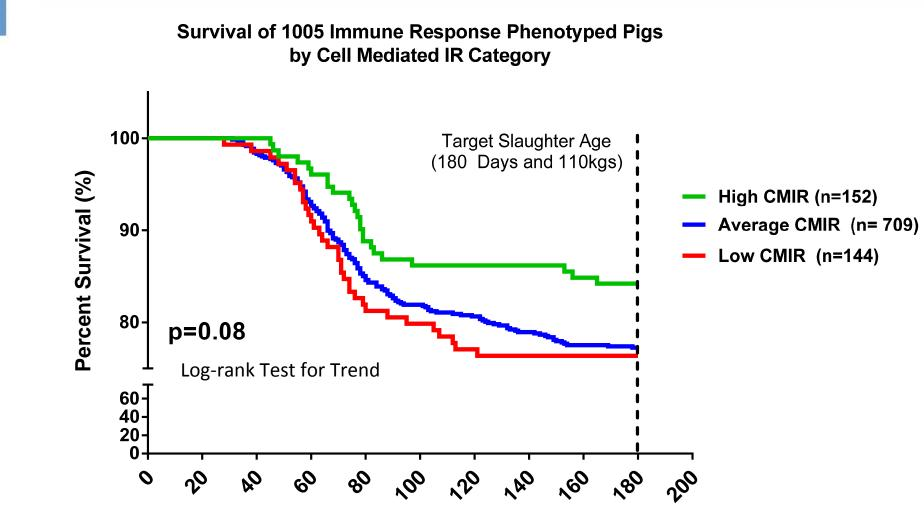


Days Alive



IMPROVING LIFE

Survival: CMIR Phenotype



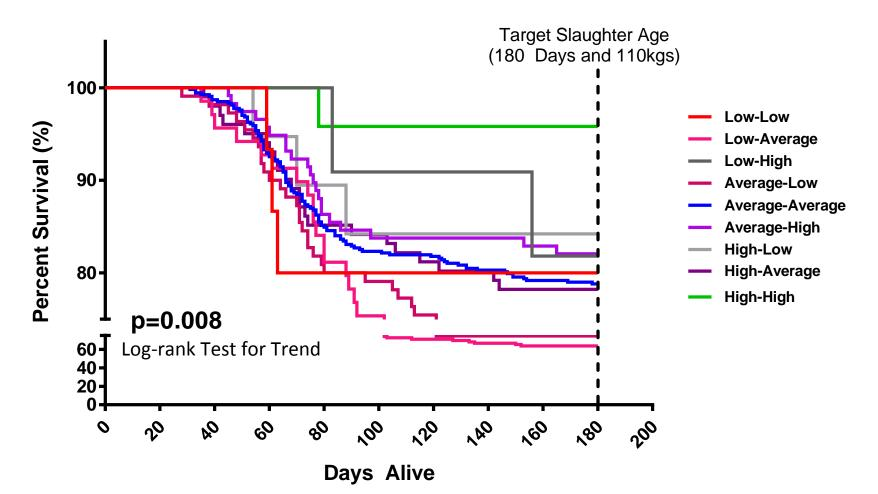
Days Alive

Survival: Combined Immune Response Phenotype

CHANGING LIVES IMPROVING LIFE

UNIVERSITY #GUELPH

Survival of 1005 Immune Response Phenotyped Pigs: Total Immune Response



- Immune Response phenotyping of pigs identifies animals with the potential to withstand pathogen-challenge by making strong and appropriate IRs.
- These animals may also display production related advantages, as observed in previous experiments.
- ◆ Therefore, the implementation and integration of the HIR™ technology into commercial pig breeding programs could yield both health and production benefits similar to that seen in dairy.



Funding Acknowledgements



GenomeCanada global challenges + genomic solutions





Ontario Genomics

g

MINISTRY OF RESEARCH AND INNOVATION MINISTÈRE DE LA RECHERCHE ET DE L'INNOVATION











Canadian Centre for Swine Improvement Inc.



Fast genetics"











CHANGING LIVES IMPROVING LIFE

Heritability AMIR = 0.25 - 0.3

- In line with previous estimates in pigs bred for immune response
- In line with current dairy cattle data
- Relatively un-affected by "human element" due to nature of test (ELISA)

Heritability CMIR = 0 - 0.09

- Previously estimated to be between .2 and .25 in pigs bred for immune response
- Subject to human variation due to nature of test